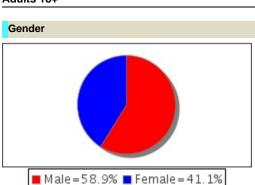
Instant Qualitative Profile

Radio Stations: WOWO-AM

FT. WAYNE - Metro

SCB. MID-TIER FALL 2022/SPRING 2023

Adults 18+



Employment Status

Employed Full-Time	48.6%
Employed Part-Time	12.4%
Temporarily Not Employed	
A Homemaker	2.2%
A Student	0%
Retired	33.5%
Disabled	3.5%
Temporarily Laid-Off	0%
Not Employed-Looking For Work	1%
Other	1.2%

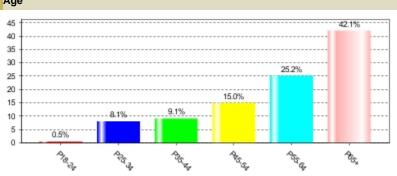
Marital Status

Married	72.2%
Single (Never Married)	4.7%
Widowed	8.9%
Divorced	14%
Separated	0.2%

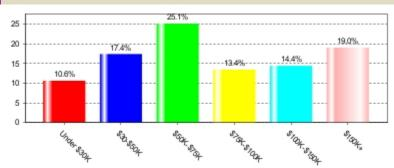
Home Ownership

Own	90.1%
Rent	9.2%
Other	0.7%





Household Income



Education



•		_	45
Less Than 12th Grade	High School Graduate or GED	Some College	College Degree or More
2%	35.6%	30.8%	31.6%

Number of Persons in household under 18

None	72.3%
One	12.8%
Two	7.8%
Three or More	7.1%

Custom Selection











IQP Detailed Sourcing Summary

Market: FT. WAYNE

Qualitative: SCB. MID-TIER FALL 2022/SPRING 2023

Geography: Metro

Qualitative Demo/Intab/Population:

Age/Gender	Qualitative	Population	Intab
Adults 18+	Radio Stations: WOWO-AM	38,197	249

Additional Notices:

The TAPSCAN Web software product is accredited by the Media Rating Council and reports both accredited and non-accredited data. For a list of the accredited and non-accredited Nielsen radio markets and data available through TAPSCAN, click here:

http://www.arbitron.com/downloads/MRC_Accredited_Services_Markets.pdf

Report: Copyright 2009 Nielsen. Software: Copyright 2008-2020 Nielsen. Scarborough Data: Copyright 2022-2023 Scarborough Research. All rights reserved. For use pursuant to a license from The Nielsen Company. Subject to the limitations and qualifications disclosed in the data and reports.

TAPSCAN is a mark of TAPSCAN Inc. used under license. Nielsen and the Nielsen logo are trademarks or registered trademarks of CZT/ACN Trademarks, L.L.C.

